

Slim Line - Underbar Ice Bins & Speed Rails



Item #	Qty
Model #	
Project	
, , , , ,	





Ice Bins Lids

MODEL #	Length	Width	Height	Weight
IBLD-2421	24"	21"	1	8
IBLD-3021	30"	21"	•	10
IBLD-3621	36"	21"		12
IBLD-4821	48"	21"	-	16

^{**} Weights are subject to additional packaging

SPEED RAIL

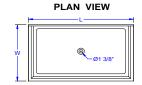
MODEL#	Length	Width	Height	Weight
EUBSR-24	24"	4"	1	6
EUBSR-30	30"	4"	•	7
EUBSR-36	36"	4"		8
EUBSR-48	48"	4"	-	10

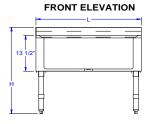
^{**} Weights are subject to additional packaging

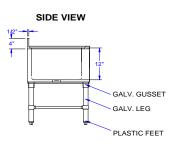
ICE BIN

MODEL #	Length	Width	Height	Weight
EUBIB-2418	24"	18"	30"	61
EUBIB-3018	30"	18"	30"	68
EUBIB-3618	36"	18"	30"	80
EUBIB-4818	48"	18"	30"	104

^{**} Weights are subject to additional packaging







FEATURES:

Insulated Ice Bin 12" deep, with drain Galvanized Legs and bracing, with adjustable bullet feet

CONSTRUCTION:

Top: Stainless Steel Tops are TIG welded, Exposed welds are

polished to match adjacent surface.

MATERIAL:

Top: 18 Gauge type 300 stainless steel

Bracing: Galvanized
Legs: Galvanized
Gussets: Galvanized
Feet: Plastic



OPTIONAL ACCESSORIES

	Qty
Speed Rail	
S/S Legs	

John Boos & Co

3601 S. Banker St. - Effingham, IL 62401 Phone: 217-347-7701 - Fax: 217-347-7705

Email: sales@johnboos.com - Web-site: www. johnboos.com



John Boos is constantly engaged in a program of improving products and therefore reserves the right to change specification without prior notice

July 2013